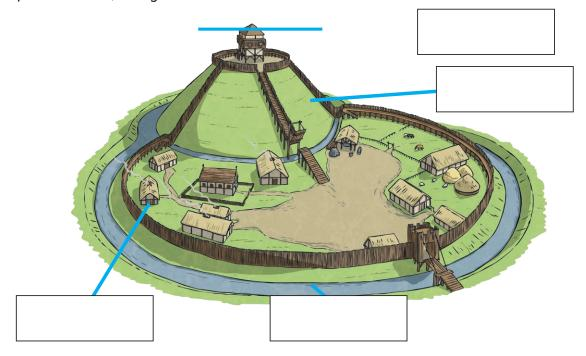
Motte and Bailey Castles

What Is a Motte and Bailey Castle?

The motte : This was a with a tower (or 'k	eep') built on
The bailey: This was where the soldiers,	and animals lived. It had a
fence around it.	
The keep: This was the tower or	
The moat: This was a deep filled with water	:

Label the picture below, using the **bold** words above.



Who Built Motte and Bailey Castles?


Motte and bailey castles were built in _____ by the Normans (people who _____ from France).

What Else Was in a Motte and Bailey Castle?

- bakeries
- barracks (buildings for soldiers)

•

• _____ for horses



Word Bank					
Ireland	stables	wooden	hill	kitchens	
ditch	castle	top	servants	came	





Motte and Bailey Castles Answers

What Is a Motte and Bailey Castle?

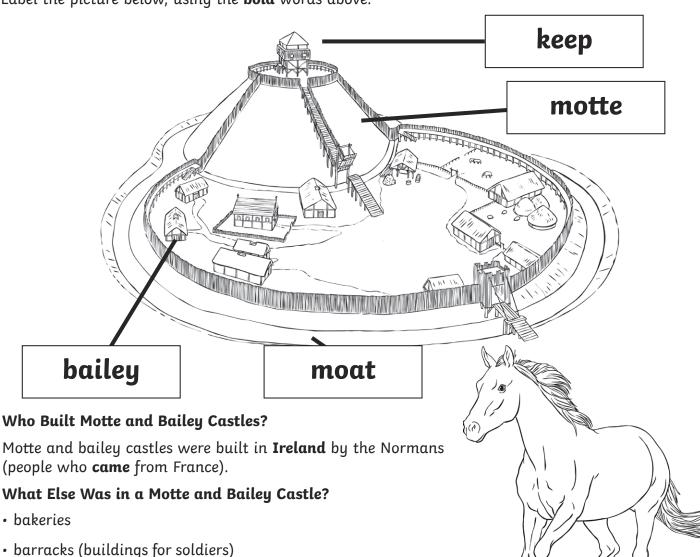
The motte: This was a hill with a tower (or 'keep') built on top.

The **bailey:** This was where the soldiers, **servants** and animals lived. It had a **wooden** fence around it.

The **keep:** This was the tower or **castle**.

The **moat:** This was a deep **ditch** filled with water.

Label the picture below, using the **bold** words above.



Word Bank					
Ireland	stables	wooden	hill	kitchens	
ditch	castle	top	servants	came	



kitchens

• **stables** for horses



Motte and Bailey Castles

What Is a Motte and Bailey Castle?

difficult to where the owners of lived. It was	hill, which wo The keep (the cas f the castle would live by a tall, en more	stle) would sit at the e. The bailey was wh , wooden fence. A de	top of the motte and nere the soldiers, serv	d was the building vants and animals
Label the picture be	low, using the bold w	vords above.		
Who Built Motte an	d Bailey Castles?			
Motte and bailey ca	stles were	in Ireland by the Nor	mans	
	om Normandy in			
	lotte and Bailey Cast			
	de the bailey would b			
•	cople who lived and _		-	
There w	vere often barracks fo	r soldiers to live in so	they could	the castle.
		Word Bank		
difficult	protect	steep	built	surrounded
snace	France	attack	been	worked



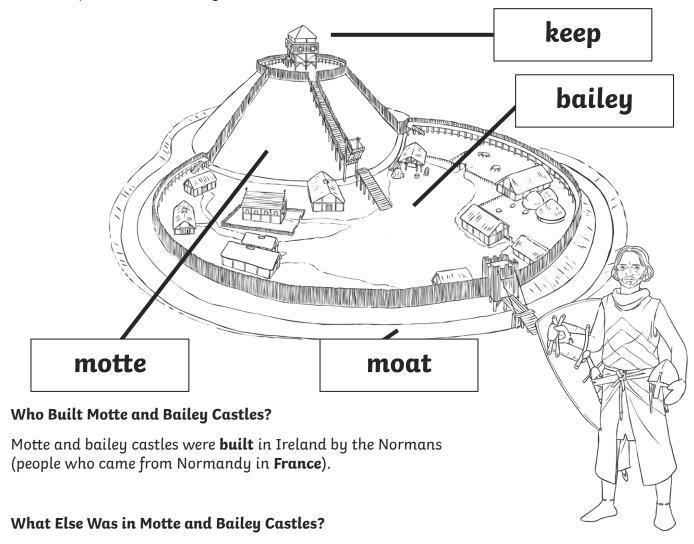


Motte and Bailey Castles Answers

What Is a Motte and Bailey Castle?

The **motte** was a **steep** hill, which would normally be man-made. The sides were steep to make it difficult to **attack**. The **keep** (the castle) would sit at the top of the motte and was the building where the owners of the castle would live. The **bailey** was where the soldiers, servants and animals lived. It was **surrounded** by a tall, wooden fence. A deep, water-filled moat surrounded the castle to make it even more **difficult** to attack

Label the picture below, using the **bold** words above.



The **space** inside the bailey would be filled with houses and buildings such as stables, bakeries and kitchens. The people who lived and **worked** there would look after those who lived in the **keep**. There were often barracks for soldiers to live in so they could **protect** the castle.

Word Bank					
difficult	protect	built	surrounded		
space	France	attack	keep	worked	





Motte and Bailey Castles

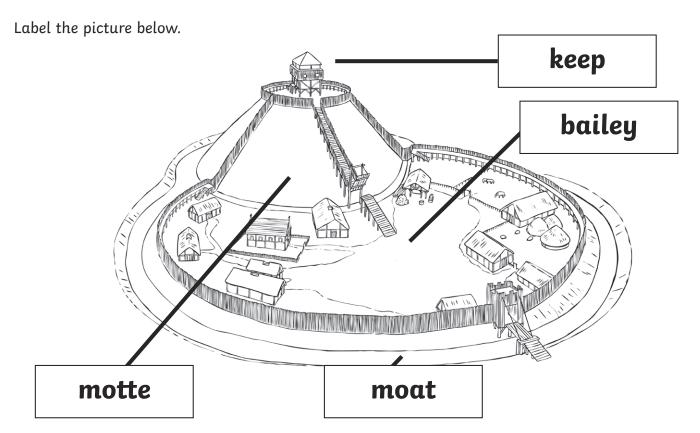
Motte and be which would them quickly the keep. The fence, often t	l have usuall y. The slower ev place in the	y been man- they ran, the was the build castle. The b	made. The side easier it wo ling where th	des were stee is for archers ie owners of t	p to prevent to hit them the castle wo	attackers rur with uld live. It w	nning up from vas the
Label the pic	ture below.						\neg
Who Built M	otte and Bai	ley Castles?					
Motte and bo	ailey castles v	were	in Irelan	d by the Nor	mans (peopl	e who came j	from
Normandy ii	_			_		_	
		could be bui					
What Else W	/as in a Mott	e and Bailey	Castle?				
The	inside the	e bailey was	filled with lo	ts of differen	t buildings. T	There were _	for
the soldiers bakeries.	to stay in, as	s well as	for t	he horses. Th	ıe	_ also had ki	tchens and
As well as th	ie motte, bail	ey and keep,	there was al	so a moat _		the castl	e. This was a
deep ditch thattach the co		lly filled witl	າ	This mad	le it even mo	re difficult fo	or anyone to
			Word	Bank			
bailey	water	France	spikes	keep	space	built	barracks
safest	steep	stables	Norr	nans	arrows	surrou	ndings





Motte and Bailey Castles Answers

Motte and bailey castles were made up of two **main** parts. The motte was a tall, **steep** hill which would have usually been man-made. The sides were steep to prevent attackers running up them quickly. The slower they ran, the easier it was for archers to hit them with **arrows** from the keep. The **keep** was the building where the owners of the castle would live. It was the **safest** place in the castle. The bailey was open, flat ground surrounded by a tall, wooden fence, often topped with **spikes**.



Who Built Motte and Bailey Castles?

Motte and bailey castles were **built** in Ireland by the Normans (people who came from Normandy in **France**). The **Normans** wanted a way to stay safe in a new country so they needed castles that could be built quickly.

What Else Was in a Motte and Bailey Castle?

The **space** inside the bailey was filled with lots of different buildings. There were **barracks** for the soldiers to stay in, as well as **stables** for the horses. The **bailey** also had kitchens and bakeries.

As well as the motte, bailey and keep, there was also a moat **surrounding** the castle. This was a deep ditch that was usually filled with **water**. This made it even more difficult for anyone to attach the castle.

Word Bank							
bailey	water	France	spikes	keep	space	built	barracks
safest	steep	stables	Normans		arrows	surrou	ndings



